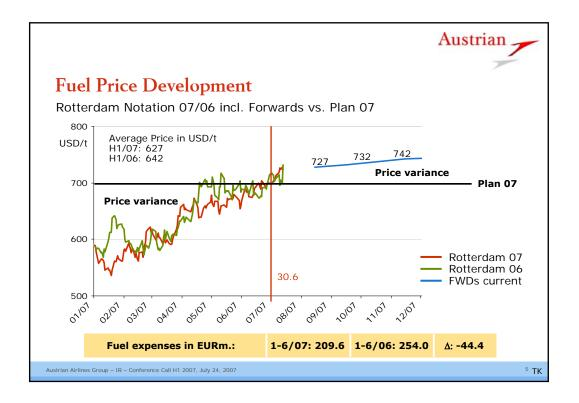
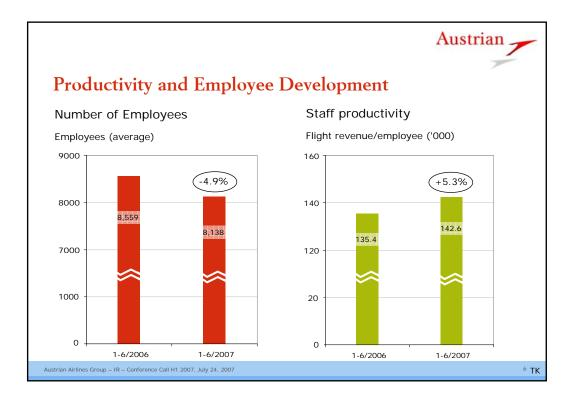
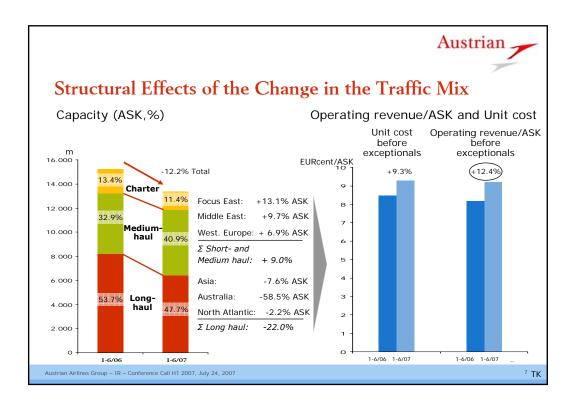


Austrian Consolidated Income Statement – Key Figures										
EURm Q2 2007 Q2 2006 $\triangle$ $\frac{1-6}{2007}$ $\frac{1-6}{2006}$ $\triangle$										
Operating revenue	662.8	694.7	-4.6%	1,245.4	1,260.3	-1.2%				
Operating expenses	-646.7	-685.6	+5.7%	-1,248.3	-1,301.3	+4.1%				
EBITDAR	104.5	94.3	+10.8%	172.4	138.7	+24.3%				
EBITDAR adjusted	104.9	88.2	+18.9%	164.6	126.9	+29.7%				
EBIT	16.1	9.1	+76.9%	-2.9	-41.0	-				
EBIT adjusted	16.5	6.1	-	-10.7	-47.8	+77.6%				
Financial result	-8.4	-13.0	+35,4%	-18.6	-28.2	+34.0%				
Result before tax	7.7	-3.9	-	-21.5	-69.2	+68.9%				
Net result for the period	7.7	-3.9	-	-8.6	-61.0	+85.9%				

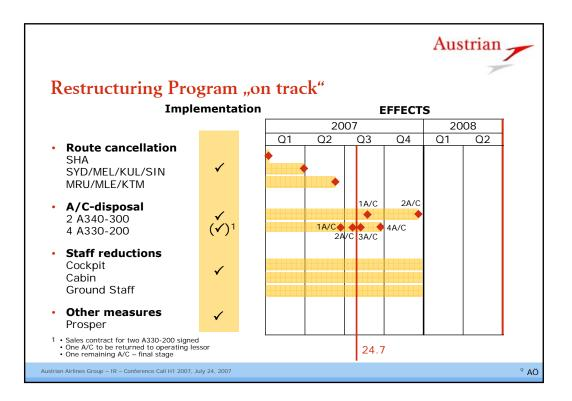
				Austrian					
Operating Revenue and Operating Expenses in Detail									
EURm	Q2 2007	Q2 2006	Δ	Comments					
Flight revenue	619.6	642.3	-3.5%	Redimensioning long haul					
Other revenue	23.0	33.7	-31.8%	TVW disposal					
Revenue	642.6	676.0	-4.9%						
Other income	20.6	16.9	+21.9%						
Operating revenue	662.8	694.7	-4.6%						
Expenses for materials	-395.5	-437.4	+9.6%	Effect redimensioning; Fuel					
Personnel expenses	-136.3	-132.5	-2.9%	Index adjustment					
Depreciation	-69.1	-67.5	-2.4%	B777 investment					
Other expenses	-45.8	-48.2	+5.0%	TVW disposal					
Operating expenses	-646.7	-685.7	+5.7%						
strian Airlines Group – IR – Conference Call H1 2007, July 24, 2007 4									

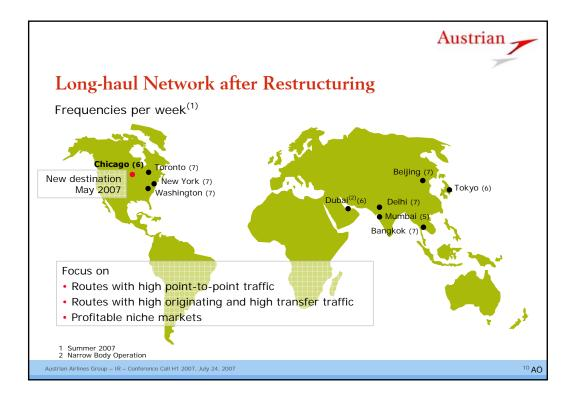


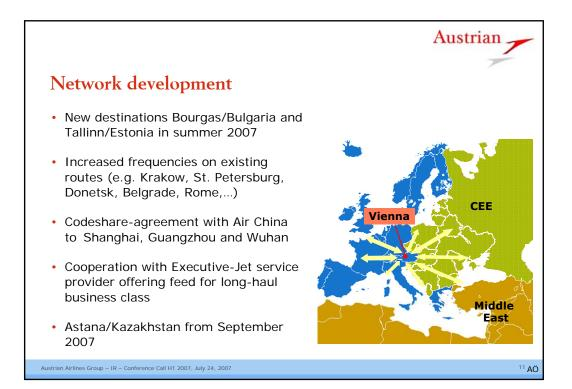





Financial Key Figure	es			Au	striar	1
EURm	Q2 2007	Q2 2006	Δ	1-6 2007	1-6 2006	Δ
Cash flow from operating activities	122.5	146.3	-16.3%	191.5	195.1	-1.8%
Investments	32.5	68.7	-52.7%	132.1	119.3	+10.7%
EURm and %	30/06/07	31/12/06	Δ			
Cash and cash equivalents	386.5	516.1	-25.1%			
Long term investments	188.0	58.3	-			
Interest-bearing liabilities	1,402.3	1,532.0	-8.5%			
Net debt	1,015.8	1,015.9	-	30/06/06		
Net gearing (in %)	130.2	129.4	+0.8P.	299.1		
Equity ratio (in %)	24.9	24.5	+0.4P.	16.0		
ustrian Airlines Group - IR - Conference Call H1 2007, July 24	4, 2007					8 T








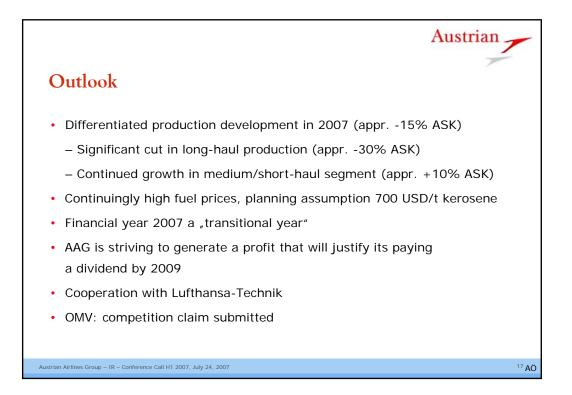


















					A	ustrian	7
Group Ba	lance S	Sheet as	5 of 3	0.06.2007			
EUR Mio. Assets	30/06/07	30/06/06	۵	Shareholders' equity and liabilities	30/06/07	30/06/06	Δ
Aircraft	2,059.5	2,234.6	-175.1	Shareholders'	780.1	505.6	274.5
Securities and loans	226.0	169.2	56.8	equity	780.1	505.6	274.5
Other non-current assets	214.1	231.5	-17.4	Interest-bearing liabilities	1,402.2	1,693.3	-291.1
Non-current assets	2,499.6	2,635.3	-135.7		951.2	961.0	-9.8
Inventories and Trade receivables	247.4	343.7	-96.3	Other liabilities			
Cash and Cash equivalents	386.5	180.9	205.6				
Current assets	633.9	524.6	109.3				
Total assets	3,133.5	3,159.9	-26.4	Ttl. shareholders` equity and liabilities	3,133.5	3,159.9	-26.4
				liabilities	Balance she	et reduction:	- 0.8%
ustrian Airlines Group – IR – Ci	onference Call H1 20	07, July 24, 2007					21

							Austrian
Exceptional	s H1 2	2007					
EURm	1-6 2007	1-6 2006	1-6 2007	1-6 2006	1-6 2007	1-6 2006	Comments
Result from disposal of non- current assets	6.4	-1.3	-6.4	1.3	0.0	0.0	Inter alia effects from deconsolidation
Other income	34.0	36.0	-5.8	-13.1	28.2	22.9	foreign currency gains
Expenses for materials and services	745.8	803.4	-4.4	0.0	741.4	803.4	other costs of the transfer of aircraft
Personnel expenses	268.5	261.0	0.0	0.0	268.5	261.0	
Depreciation	138.0	145.2	0.0	-5.0	138.0	140.2	Impairments 2006
Other expenses	96.0	91.7	0.0	0.0	96.0	91.7	
EBIT	-2.9	-41.0	-7.8	-6.8	(-10.7)	-47.8	
Austrian Airlines Group – IR – Confe	rence Call H1 200	17, July 24, 2007			$\smile$		22

Austrian Exceptionals Q2 2007										
EURm	Q2 2007	Q2 2006	Q2 2007	Q2 2006	Q2 2007	Q2 2006	Comments			
Result from disposal of non- current assets	-0.6	-0.9	0.6	0.9	0.0	0.0				
Other income	20.6	16.9	-4.7	-7.0	15.9	9.9	foreign currency gains			
Expenses for materials and services	395.5	437.4	-4.4	0.0	391.1	437.4	other costs of the transfer of aircraft			
Personnel expenses	136.3	132.5	0.0	0.0	136.3	132.5				
Depreciation	69.1	67.5	0.0	-3.1	69.1	64.4	Impairments 2006			
Other expenses	45.8	48.2	0.0	0.0	45.8	48.2				
EBIT	16.1	9.1	0.3	-3.0	(16.4)	6.1				
Austrian Airlines Group – IR – Conference Call H1 2007, July 24, 2007 2 <sup>3</sup> T										

